

LAS Links Online DRC INSIGHT Training

Module 1: Student Testing Experience (Forms C/D)



LAS Links Form C/D Overview



Click image above to access video:



http://www.brainshark.com/ctb/vu?pi=zHYzcstB7zJNZVz0&

Estimated Total Time to Complete Administration of each Subtest



Subtest Area	Estimated Time
Speaking	15 minutes – all Grades
Listening	35 minutes – Grades K-1 30 minutes – Grades 2-3, 4-5, 6-8 and 9-12
Reading	35 minutes – Grades K-1, 2-3 and 4-5 45 minutes – Grades 6-8 and 9-12
Writing	30-35 minutes – Grades K-1 35 minutes – Grades 2-12

NOTE: For scheduling purposes these times are recommended to complete administration of each subtest and include setup, logins, etc. in addition to testing





After students have been assigned to a test session, they will visit the computer to complete testing. They should click on this icon to start the test:





Students enter login information





Welcome to the test!

Student(s) should confirm that their profile is correct.

Welcome Training Student

Before you begin testing, please confirm your profile information is correct:

Test Name: 04 Test Session: Student's Session School Name: Sample School

Student ID: 1234567890

Accommodation(s):

If the above information is correct, please select Continue.

If any of the above information is not correct, please raise your hand and notify your Test Administrator.





The following tests have been scheduled for Training Student!

Once instructed, click on the test link below to start the test. If no additional tests are available, please select **Exit** to close the application.

- Speaking
- Listening
- <u>Reading</u>
- <u>Writing</u>

Student is presented with the subtests they have been assigned in the Test Session.

Student clicks the subtest they would like to take.

Options

Exit

Copyright © 2017 Data Recognition Corporation.



LAS Links Online:

Speaking



Speaking



Speaking Skill Areas	Scoring
Make Conversation	Correct, Incorrect, No Response
Use Academic Words	Correct, Incorrect, No Response
Describe and Request Information	Constructed Response
Present and Explain Information	Constructed Response
Tell a Story	Constructed Response



The following tests have been scheduled for Training Student!

Once instructed, click on the test link below to start the test. If no additional tests are available, please select **Exit** to close the application.

- <u>Speaking</u>
- Listening
- <u>Reading</u>
- Writing

Student is presented with the subtests they have been assigned in the Test Session.

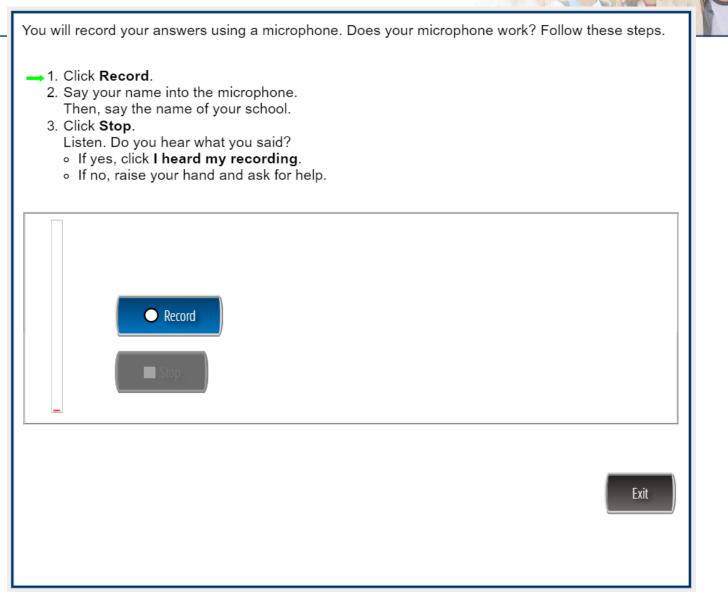
Student clicks the subtest they would like to take.

Options

Exit

Copyright © 2017 Data Recognition Corporation.

Workstation Sound Check



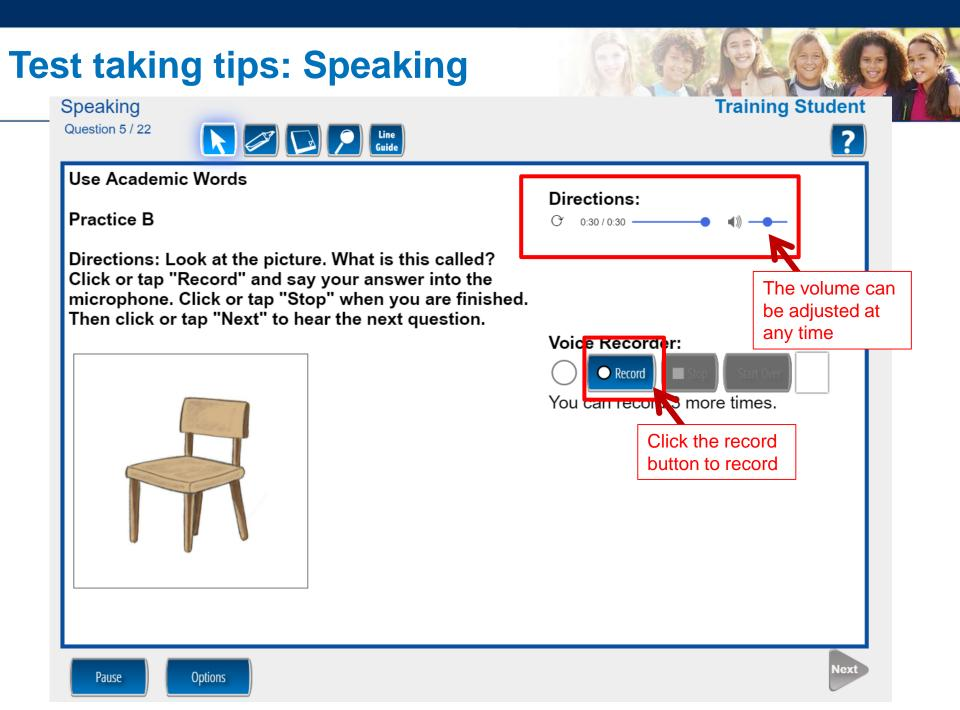
You will record your answers using a microphone. Does your microphone work? Follow these steps.

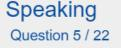
- 1. Click Record.
- 2. Say your name into the microphone. Then, say the name of your school.
- → 3. Click Stop.
 - Listen. Do you hear what you said?
 - If yes, click I heard my recording.
 - If no, raise your hand and ask for help.

🗙 Try Again

✓ I heard my recording

Exit



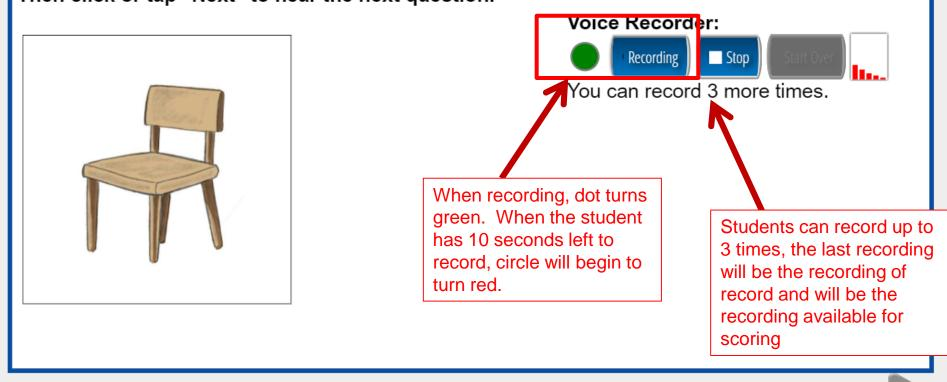




Use Academic Words

Practice B

Directions: Look at the picture. What is this called? Click or tap "Record" and say your answer into the microphone. Click or tap "Stop" when you are finished. Then click or tap "Next" to hear the next question.



Directions:

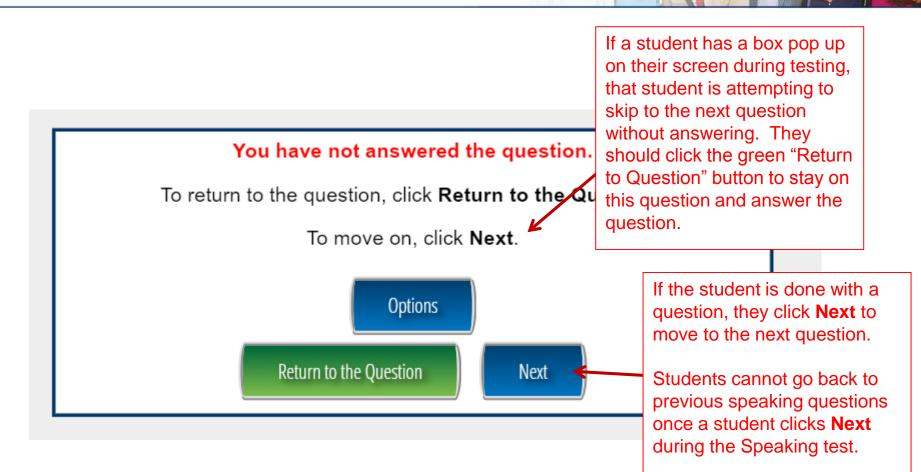
0:17 / 0:30 -

Pause

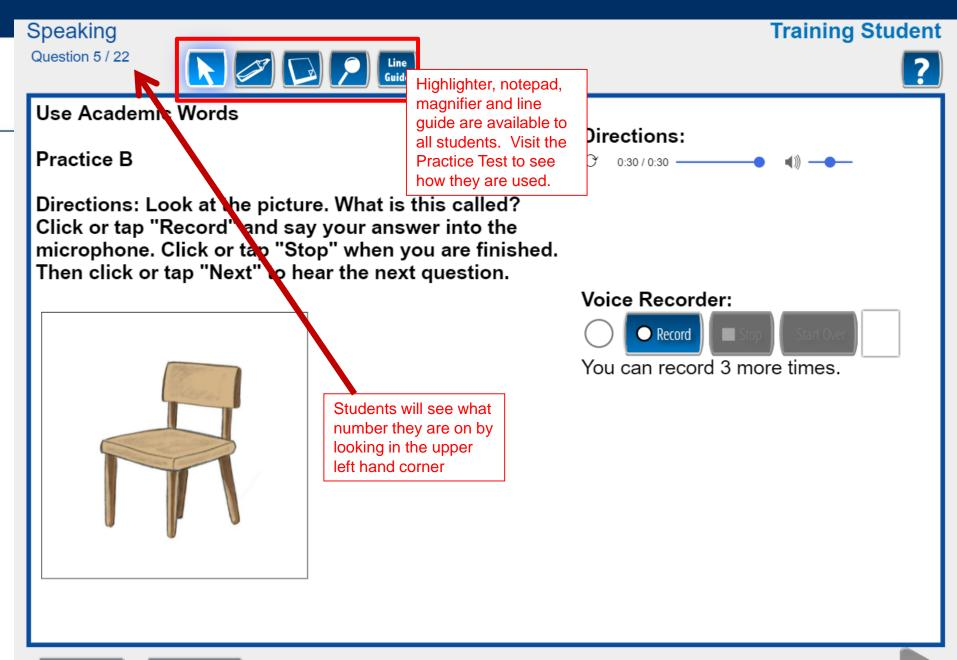




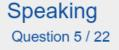
Test taking tips: Speaking







Pause

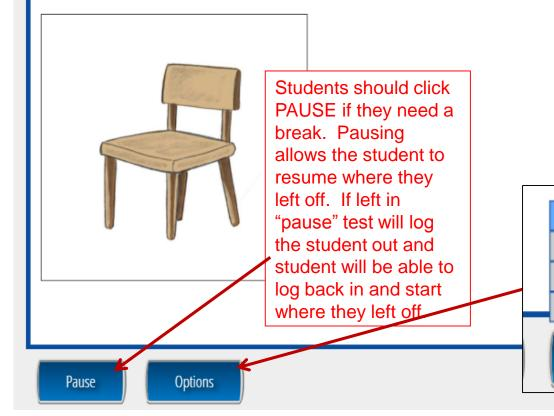


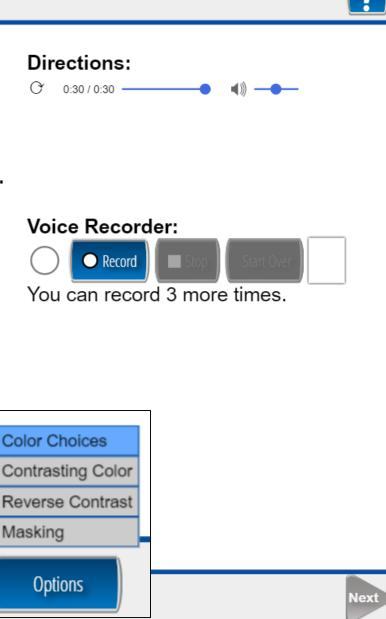


Use Academic Words

Practice B

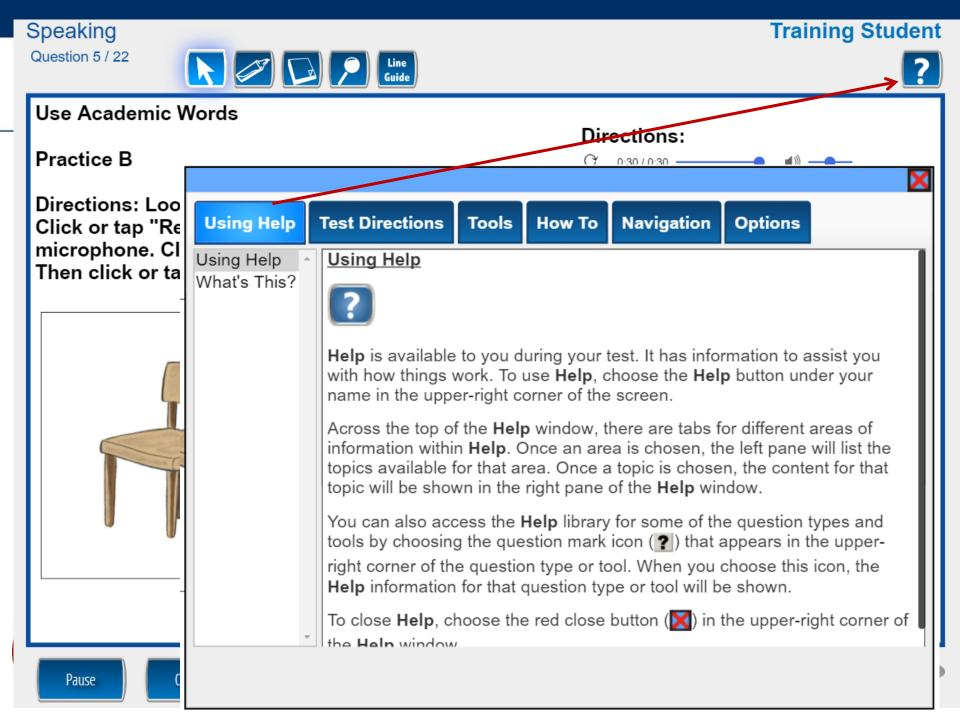
Directions: Look at the picture. What is this called? Click or tap "Record" and say your answer into the microphone. Click or tap "Stop" when you are finished. Then click or tap "Next" to hear the next question.





Training Student





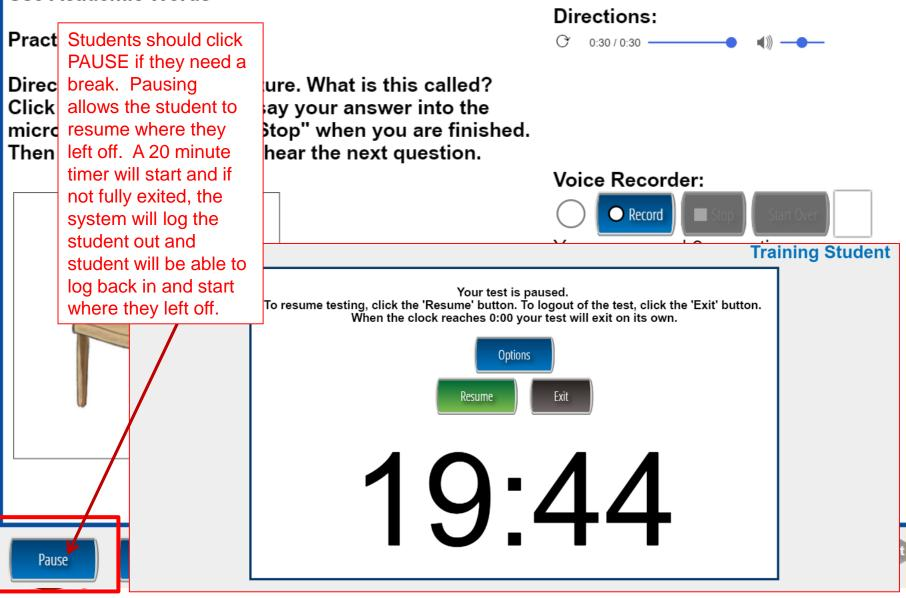
Training Student





Use Academic Words

Speaking



Test taking tips: Speaking

- Once the student has completed the speaking section, the items can be scored.
- Refer to Module 3: Rubric Scoring and Calibration for step-by-step directions.



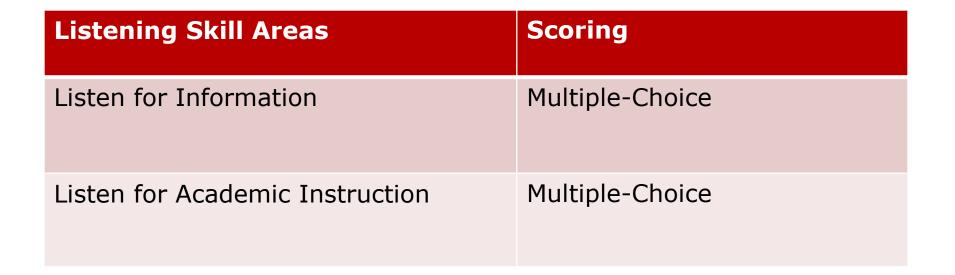


LAS Links Online:

Listening









The following tests have been scheduled for Training Student!

Once instructed, click on the test link below to start the test. If no additional tests are available, please select **Exit** to close the application.

- Speaking
- <u>Listening</u>
- <u>Reading</u>
- Writing

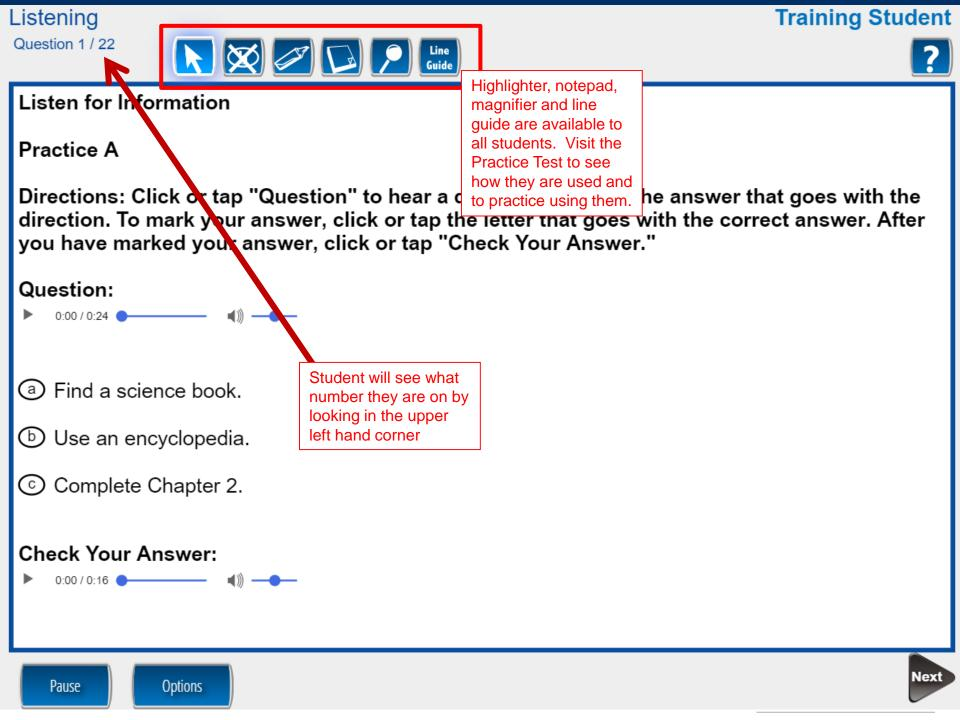
Student is presented with the subtests they have been assigned in the Test Session.

Student clicks the subtest they would like to take.

Options

Exit

Copyright © 2017 Data Recognition Corporation.



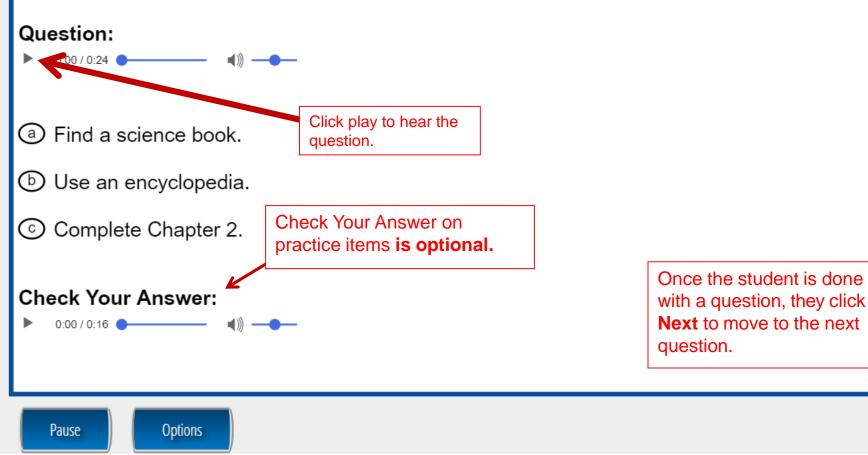




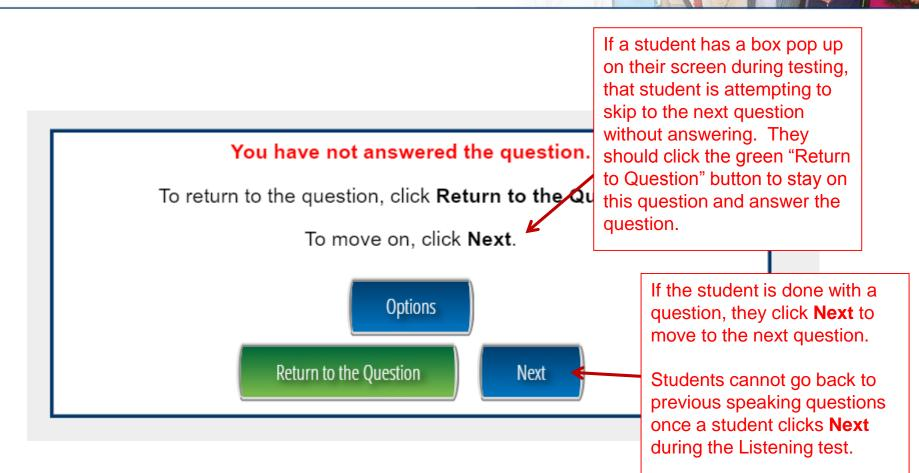
Listen for Information

Practice A

Directions: Click or tap "Question" to hear a direction. Choose the answer that goes with the direction. To mark your answer, click or tap the letter that goes with the correct answer. After you have marked your answer, click or tap "Check Your Answer."



Test taking tips: Listening







LAS Links Online:

Reading





Reading Skill Areas	Scoring
Read Words (K-3 only)	Multiple-Choice
Read School Texts	Multiple-Choice
Read Academic Texts	Multiple-Choice and Constructed Response (items 23, 24, 29, 30)



The following tests have been scheduled for Training Student!

Once instructed, click on the test link below to start the test. If no additional tests are available, please select **Exit** to close the application.

- Speaking
- Listening
- <u>Reading</u>
- Writing

Student is presented with the subtests they have been assigned in the Test Session.

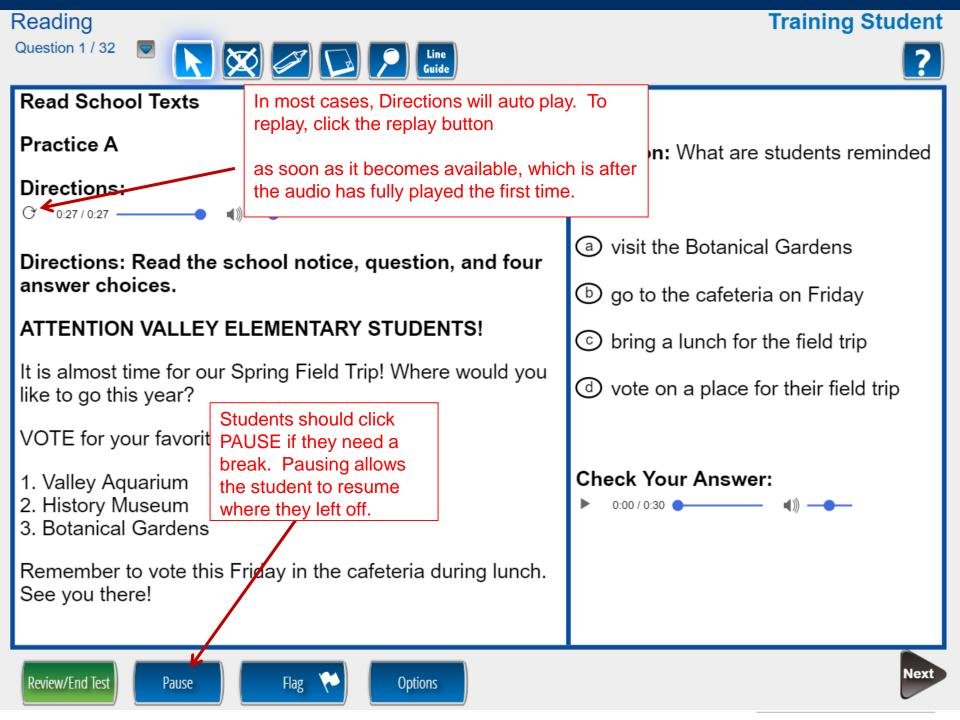
Student clicks the subtest they would like to take.



Options

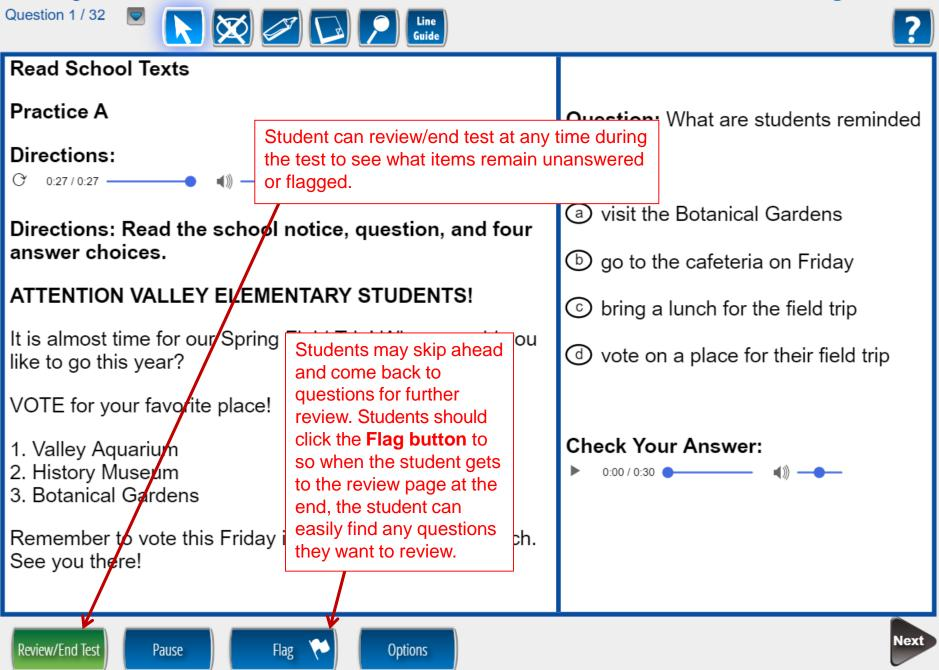
Exit

Copyright © 2017 Data Recognition Corporation.



Reading	Training Student		
Question 1 / 32	2		
(P2) Rivers and Lakes			
(P3) Looking for Gold (P4) Wind Energy			
1 2 3 4 5 6 7 8 9 10 11 12 13 14 15 16 17 18 19 20 21 22 23 24 25 26 27 28 29 30 31 32 32 32 32 33 32 34 35 36 37 38 39 10 10 10 Reading, the student check to see what number they are on and can skip back and forth between	er ?		
questions.	visit the Botanical Gardens		
Directions: Read the school notice, question, and four answer choices.	ⓑ go to the cafeteria on Friday		
ATTENTION VALLEY ELEMENTARY STUDENTS!	ⓒ bring a lunch for the field trip		
It is almost time for our Spring Field Trip! Where would you like to go this year?	(d) vote on a place for their field trip		
VOTE for your favorite place!			
 Valley Aquarium History Museum Botanical Gardens Remember to vote this Friday in the cafeteria during lunch. See you there! 	 Once the student is done with a question, the student should click Next to move to the next question. 		
Review/End Test Pause Flag 🎺 Options	Next		

Training Student



Reading

Training Student



Read Academic Texts

Reading

Question 24 / 32

Directions: Read the story. Then answer Questions 21 through 26. To complete the student notes, use information from the story. Type the exact word or words used in the passage into the box.

Looking for Gold

- 1 Billy and I walked along the dusty trail, pushing aside low-hanging tree branches. We could hear the sound of a river trickling along, so we knew we must be close. Soon, we came to a clearing.
- 2 In front of us we saw dozens of men sifting through the water. Some men were knee-deep, reaching into the water with shovels and lifting earth into a pail. Others were along the edge of the riverbank, carefully inspecting the ground. Some worked in pairs, others worked in teams, and some worked alone.

3 We quickly hurried forward to join the scene. Most of the men were as busy as beavers and didn't notice us. One man looked up, hierfates tioted red by the sun. Why do the boys travel to the river?

- They want to ask for some of the nen's gold.
- (b) They need to borrow the men's ools.
- C They want to look for gold.

a

Ihey hope to get new jobs.

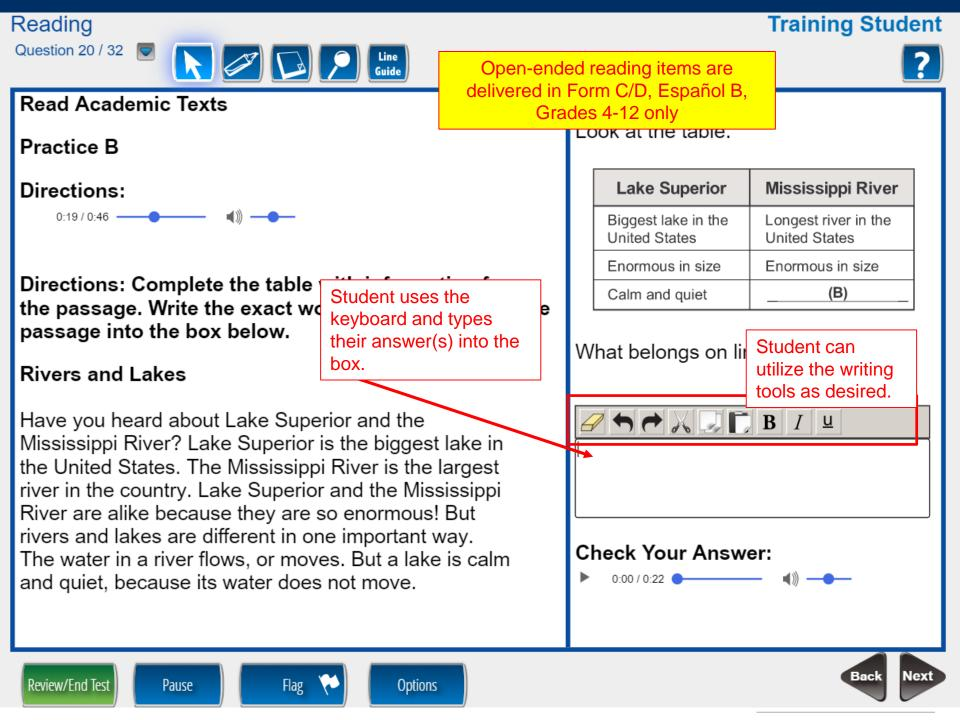
For some items, a scroll bar is used to read the text below.



Pause







Reading

Training Student



Please be sure you have answered all of the questions.

Click on the question line to move to that question.

Question		Question		Question		
1		15	\checkmark	29	(P2)	Í
2		16 🌾		30	(P2)	
3		17	\checkmark	31	(P3)	
4	\checkmark	18	\checkmark	32	(P3)	
5		19	\checkmark	33	(P3)	
6 🌾		20	\checkmark	34	(P3)	
7		21	\checkmark	35	(P3)	 .
		Scroll Down To See More				_
		Key				
Answered		Unanswered		Flagged		
P Passage Indicator						
Once you have finished taking the test, click the "End Test" button to end your test. To continue testing, click the "Return to Questions" button.						
Options Return to Questions End Test						



Once Reading is complete, the student is given the opportunity to review items and return to any items they left blank, they flagged or they answered and just would like to review. Once they have completed their review, they click End Test.



LAS Links Online:

Writing



Writing

Writing Skill Areas	Scoring
Start Writing (K-1 only)	Constructed Response
Write to Express Ideas (all grades)	Constructed Response
Write Academic Texts (1-12 only)	Constructed Response
Use Grammar and Conventions (all grades)	Multiple-Choice



The following tests have been scheduled for Training Student!

Once instructed, click on the test link below to start the test. If no additional tests are available, please select **Exit** to close the application.

- Speaking
- Listening
- Reading
- <u>Writing</u>

Student is presented with the subtests they have been assigned in the Test Session.

Student clicks the subtest they would like to take.

Options

Exit

Copyright © 2017 Data Recognition Corporation.

Training Student



Write Academic Texts

Practice B

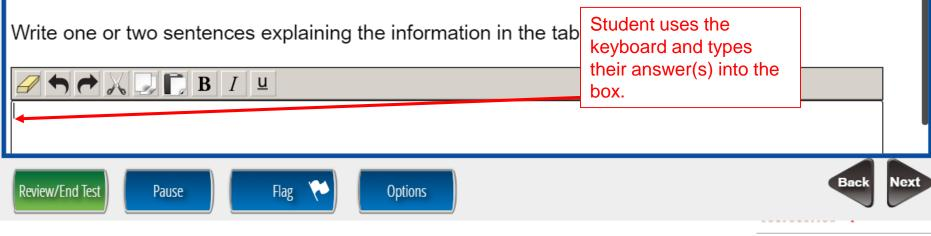
Directions:



You are writing a report on the Mississippi River. You see this table in a book:

Mississippi River Facts			
Length	2,350 miles		
Rank	4th longest in the world		
Widest point	11 miles		

The Mississippi River is 11 miles at its widest point.





Write Academic Texts

Practice B

Question 12 / 19

Writing

Directions:



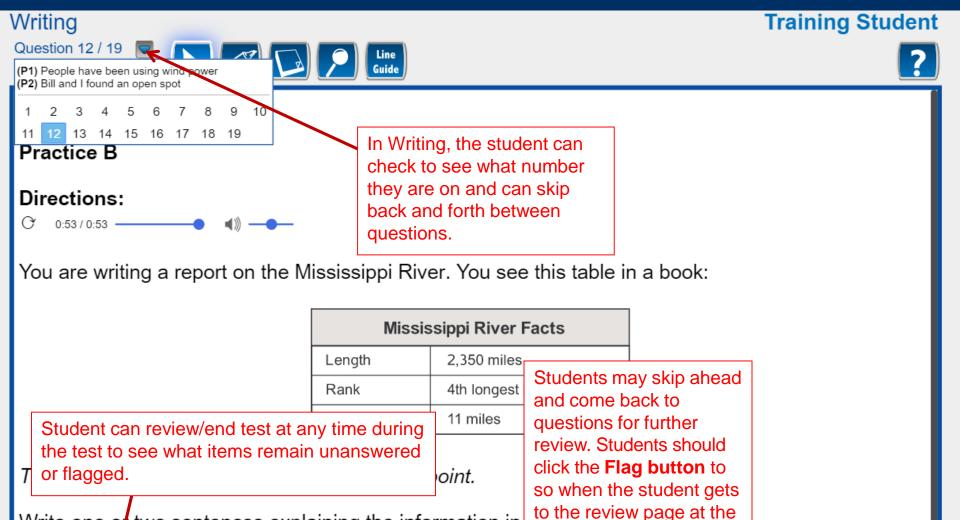
You are writing a report on the Mississippi River. You see this table in a book:

Line Guide

Mississippi River Facts			
Length	2,350 miles		
Rank	4th longest in the world		
Widest point	11 miles		

The Mississippi River is 11 miles at its widest point.

Write one or two senten	Ces e Student can utilize the writing tools as desire		Once the student is done with a question, the student should click Next to move to the next question.
		J	
Review/End Test Pause	Flag 🍋 Options		Back



end, the student can

they want to review.

easily find any questions

Write one of two sentences explaining the information in

Flag

Options

🖉 🕈 🏕 📈 💷 🕞 B I 😐

Pause

Review/End Test

Back Next

Writing

Training Student



Please be sure you have answered all of the questions.

Click on the question line to move to that question.

Question		Question		Question		
1		15		29	(P2)	Í
2	✓	16 🕐		30	(P2)	
3	\checkmark	17	\checkmark	31	(P3)	
4	\checkmark	18	\checkmark	32	(P3)	
5		19	\checkmark	33	(P3)	
6 🌾		20	\checkmark	34	(P3)	
7	\checkmark	21	\checkmark	35	(P3)	v
		Scroll Down To See More				_
		Кеу				_
Answered		Unanswered		Flagged		
P Passage Indicator						
Once you have finished taking the test, click the "End Test" button to end your test. To continue testing, click the "Return to Questions" button.						
Options Return to Questions End Test						



Once Writing is complete, the student is given the opportunity to review items and return to any items they left blank, they flagged or they answered and just would like to review. Once they have completed their review, they click End Test.

Technology Support



- LAS Links Help Desk:
 - 866.282.2250
 - 7:00 a.m. 8:00 p.m. EDT
- LASLinksHelpDesk@datarecognitioncorp.com
 - If you already called in and have a case, provide your case number for expedited service

